

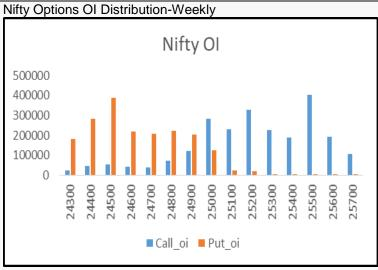
Daily Derivative Report

01ST Aug 2024

Nifty Futures Vi	ew
Nifty Active Futures	25013.15
Nifty Active Futures OI	16578925
Change in OI	8,66,275
Premium / Discount	62.00
Inference	Long_Buildup

Volatility							
India VIX Index	13.25						
Nifty ATM Call IV	11.99						
Nifty ATM Put IV	14.4						
PCR Index NIFTY	1.18						
PCR Index BANKNIFTY	0.88						

BankNifty Futures View							
BankNifty Active Futures	51815.05						
BankNifty Active Futures OI	2590815						
Change in OI	-3,51,690						
Premium / Discount	261.65						
Inference	Short_Covering						



HIGHLIGHTS:

Nifty Futures closed at 25013 yesterday on a positive note, with a price Gain of 0.34% and 5.51% increase in the open interest, indicating a Long Build Up.

It closed at a premium of 62 points compared to its previous day's premium of 71 points.

Bank Nifty closed at 51815 yesterday on a positive note with price gain of 0.09% & 11.95% decrease in open interest indicating Short Covering. It closed at a premium of 261 points compared to its previous day's discount of 21 points.

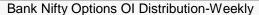
In Yesterday's Trading Session FII's

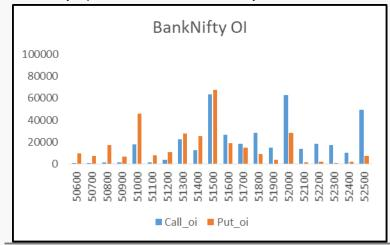
Sold Index Futures to the tune of 1266.95 Cr, Bought Index Option worth 42181.71 Cr, Sold Stock Futures to the tune of 639.59 Cr, Sold Stock Options to the tune of 1501.54 Cr,

Net Bought in the derivative segment to the tune of 52107.74 Cr. In Cash Segment

FII Sold 3,462.36 Cr & DII Bought 3,366.51 Cr.

The India VIX index is at 13.25 vs 12.88, ATM CE IV 11.99 & PE IV 14.45





Index options PCR is at 1.18 v/s 1.09 to its previous day closing.

Nifty Put options OI distribution shows that 24500 has the highest OI concentration followed by 24400 and 24800 which may act as support for current expiry.

Nifty Call options OI shows that 25500 has the highest OI followed by 25200 which may act as resistance for current expiry.

BankNifty Put options OI distribution shows that 51000 has the highest OI concentration followed 51500 which may act as support for the current expiry.

BankNifty Call strike 52000 followed by 52500 witnessed significant OI concentration and may act as resistance for the current expiry.

SECURITIES IN BAN PERIOD: GRANULES, INDIACEM

Stock Futures - Long Build

Symbol	Open Interest	% Chg	Future Price	% Chg
GRANULES	13640000	32.97%	631.65	6.64%
GODREJPROP	4795875	13.39%	3238.95	1.08%
CHAMBLFERT	12424100	11.23%	518.75	0.23%
CROMPTON	20601000	10.43%	454.6	1.26%

Stock Futures - Short Build Up

Symbol	Open Interest	% Chg	Future Price	% Chg
BSOFT	13818000	21.81%	680.45	-4.81%
INDIAMART	2129700	13.37%	2951.35	-6.66%
EXIDEIND	34759800	8.08%	527.15	-1.46%
PNB	250632000	7.00%	124.46	-1.41%



Nifty 50 Open Interest (OI) Dashboard - Support / Resistance

HIGHEST OPEN INTEREST IN NIFTY 50 - STOCKS CE & PE							
NIFTY 50	CE STRIKE	CE OI	CMP	PE Strike	PE OI		
ADANIENT	3200	1757100	3194.05	3100	1116900		
ADANIPORTS	1600	2501600	1580.65	1500	1158800		
APOLLOHOSP	7000	68750	6646.05	6000	45125		
ASIANPAINT	3200	687200	3106	3000	424800		
AXISBANK	1200	4050625	1174.15	1100	1703125		
BAJAJ-AUTO	10000	110175	9730.5	9000	65700		
BAJAJFINSV	1700	657500	1659.1	1600	409000		
BAJFINANCE	7000	644750	6852.7	6500	304875		
BHARTIARTL	1500	1821150	1492.6	1400	919125		
BPCL	360	4239000	351.55	300	2962800		
BRITANNIA	6000	151200	5751.15	5500	70600		
CIPLA	1600	1588600	1541.25	1500	869700		
COALINDIA	520	4775400	521.05	450	2845500		
DIVISLAB	5000	157400	4906.7	4500	103000		
DRREDDY	7000	154375	6795.45	6800	290375		
EICHERMOT	5000	245700	4937.35	4600	107625		
GRASIM	3000	199250	2786.2	2800	292500		
HCLTECH	1640	675850	1649.05	1620	245700		
HDFCBANK	1700	8650950	1627.6	1600	4159100		
HDFCLIFE	720	1843600	719.6	640	1186900		
HEROMOTOCO	5500	213450	5493.1	5000	116700		
HINDALCO	700	2207800	671.8	650	1205400		
HINDUNILVR	2800	932100	2716.95	2500	348900		
ICICIBANK	1250	4099200	1212.7	1200	2046800		
INDUSINDBK	1500	1457500	1438	1400	1349000		

HIGHEST OPEN INTEREST IN NIFTY 50 - STOCKS CE & PE							
NIFTY 50	CE STRIKE	CE OI	CMP	PE Strike	PE OI		
INFY	1900	1552000	1880.65	1800	1462800		
ITC	500	9584000	498.7	500	3963200		
JSWSTEEL	900	1098900	937.1	900	654750		
KOTAKBANK	1900	1319200	1816.35	1800	682400		
LT	4000	725250	3832	3600	365100		
LTIM	6000	107250	5695.05	5500	59700		
M&M	3000	904050	2927.7	2700	438200		
MARUTI	13000	394150	13116.55	12000	235250		
NESTLEIND	2500	692400	2472.75	2400	270600		
NTPC	450	4818000	414.5	400	2827500		
ONGC	340	7492100	333.8	310	2920225		
POWERGRID	350	3934800	347.2	340	2160000		
RELIANCE	3000	3228000	3021.35	3000	2385500		
SBILIFE	1780	403875	1761.1	1600	207750		
SBIN	900	6271500	878.8	800	3213750		
SUNPHARMA	1740	996800	1725.75	1600	444500		
TATACONSUM	1200	766992	1191.4	1214.9	503880		
TATAMOTORS	1200	3684450	1156.5	1100	3140500		
TATASTEEL	170	20790000	166.33	160	14168000		
TCS	4500	657125	4405.35	4000	534450		
TECHM	1560	721200	1560.5	1400	518400		
TITAN	3500	924875	3483.35	3400	417900		
ULTRACEMCO	12000	175800	11902.15	11000	59400		
UPL	600	2059200	573.6	500	1021800		
WIPRO	600	6265500	525.15	500	2727000		

Participant wise Change in Open Interest for Today.

	PARTICIPANT WISE OPEN INTEREST								
FII	TODAY	PREV DAY	NET	Net 1 Day Ago	DII	TODAY	PREV DAY	NET	Net 1 Day Ago
INDEX FUT	-13297	6080	144220	157517	INDEX FUT	-2530	28	-81743	-79213
INDEX CALL	45458	64687	364426	318968	INDEX CALL	0	0	2078	2078
INDEX PUT	199464	49700	423883	224419	INDEX PUT	0	-5000	322299	322299
STK FUT	-9405	-21901	715137	724542	STK FUT	1835	864	-2905775	-2907610
CLIENTS	TODAY	PREV DAY	NET	Net 1 Day Ago	PRO	TODAY	PREV DAY	NET	Net 1 Day Ago
INDEX FUT	-14351	-7781	-67794	-53443	INDEX FUT	30178	1673	5317	-24861
INDEX CALL	-145595	-176903	-331156	-185561	INDEX CALL	100137	112216	-35348	-135485
INDEX PUT	-100180	69815	-464023	-363843	INDEX PUT	-99284	-114515	-282159	-182875
STK FUT	8841	7911	1887026	1878185	STK FUT	-1271	13126	303612	304883

Sold 13,297 Lots of Index Future, Bought 45,458 Lots of Index Calls, Bought 1,99,464 Lots of Index Puts, Sold 9,405 Lots of Stock Future.



Disclaimer & Disclosures:

Axis Securities Limited is a subsidiary company of Axis Bank Ltd. Axis Bank Ltd. is a listed public company and one of India's largest private sector bank and has its various subsidiaries engaged in businesses of Asset management, NBFC, Merchant Banking, Trusteeship, Venture Capital, Stock Broking, the details in respect of which are available on www.axisbank.com.

Axis Securities Limited, is registered as a

- . Stock Broker, Depository Participant, Portfolio Manager, Investment Adviser and Research Analyst with Securities and Exchange Board of India
- Corporate Agent with Insurance Regulatory and Development Authority of India
- Point of Presence with Pension Fund Regulatory and Development Authority
- Distributor for Mutual Funds with AMFI

Registration Details:

SEBI Single Reg. No.- NSE, BSE,MSEI, MCX & NCDEX – INZ000161633 | SEBI Depository Participant Reg. No. IN-DP-403-2019 | Portfolio Manager Reg. No. INP000000654 | Investment Advisor Reg No. INA000000615 | SEBI-Research Analyst Reg. No. INH000000297 | IRDA Corporate Agent (Composite) Reg. No. CA0073 | PFRDA – POP Reg. No. POP387122023 | Mutual Fund Distributor ARN- 64610.

Compliance Officer Details: Name - Mr. Jatin Sanghani, Tel No. - 022-68555574, Email id - compliance.officer@axisdirect.in.

Registered Office Address - Axis House, 8th Floor, Wadia International Centre, P.B. Marg, Worli, Mumbai-400025.

Corporate Office Address – Axis Securities Limited, Unit No.002 A, Ground Floor, Agastya Corporate Park- Piramal Realty, Near Phoenix Market City Mall, Kurla (W), Mumbai – 400070

Administrative office address: Aurum Q Parć, Q2 Building, Unit No. 1001, 10th Floor, Level – 6, Plot No. 4/1 TTC, Thane – Belapur Road, Ghansoli, Navi Mumbai, Pin Code – 400710.

In case of any grievances please call us at 022-40508080 or write to us helpdesk@axisdirect.in.

We hereby declare that our activities were neither suspended nor we have defaulted with any stock exchange authority with whom we are registered in last five years. However, SEBI, Exchanges, Clearing Corporations and Depositories etc. have conducted the routine inspection and based on their observations have issued advise/warning/show cause notices/deficiency letters/ or levied penalty or imposed charges for certain deviations observed in inspections or in normal course of business, as a Stock Broker / Depository Participant/Portfolio Manager. We have not been debarred from doing business by any Stock Exchange / SEBI or any other authorities; nor has our certificate of registration been cancelled by SEBI at any point of time.

Investments in securities market are subject to market risks. Read all the related documents carefully before investing.

By referring to any particular sector, Axis Securities does not provide any promise or assurance of favourable view for a particular industry or sector or business group in any manner.

Registration granted by SEBI, membership of BASL (in case of IAs) and certification from NISM in no way guarantee performance of the intermediary or provide any assurance of returns to investors. None of the research recommendations promise or guarantee any assured, minimum or risk-free return to the investors. Our research should not be considered as an advertisement or advice, professional or otherwise. This research report and its respective content by Axis Securities made available on this page or otherwise do not constitute an offer to sell or purchase or subscribe for any securities or solicitation of any investments or investment services for the residents of Canada and / or USA or any jurisdiction where such an offer or solicitation would be illegal.

Subject company(ies) may have been client during twelve months preceding the date of distribution of the research report. Derivatives are a sophisticated investment device. The investor is requested to take into consideration all the risk factors before actually trading in derivative contracts.

Past performance should not be taken as an indication or guarantee of future performance, and no representation or warranty, express or implied, is made regarding future performance. Information, opinions and estimates contained in this report reflect a judgment of its original date of publication by ASL and are subject to change without notice. The price, value of and income from any of the securities or financial instruments mentioned in this report can fall as well as rise. The value of securities and financial instruments is subject to exchange rate fluctuation that may have a positive or adverse effect on the price or income of such securities or financial instruments.

The information and opinions in this report have been prepared by Axis Securities and are subject to change without any notice. The report and information contained herein is strictly confidential and meant solely for the selected recipient and may not be altered in any way, transmitted to, copied or distributed, in part or in whole, to any other person or to the media or reproduced in any form, without prior written consent of Axis Securities. The report must not be used as a singular basis of any investment decision. The views herein are of a general nature and do not consider the risk appetite, investment objective or the particular circumstances of an individual investor. The investor is requested to take into consideration all the risk factors including their financial condition, suitability to risk return profile and the like and take professional advice before investing.

While we would endeavor to update the information herein on a reasonable basis, Axis Securities is under no obligation to update or keep the information current. Also, there may be regulatory, compliance or other reasons that may prevent Axis Securities from doing so. Non-rated securities indicate that rating on a particular security has been suspended temporarily and such suspension is in compliance with applicable regulations and/or Axis Securities policies, in circumstances where Axis Securities might be acting in an advisory capacity to this company, or in certain other circumstances.



Disclaimer & Disclosures:

This report is based on information obtained in good faith from public sources and sources believed to be reliable, but no independent verification has been made nor is its accuracy or completeness guaranteed. This report and information herein is solely for informational purpose and shall not be used or considered as an offer document or solicitation of offer to buy or sell or subscribe for securities or other financial instruments. Though disseminated to all the customers simultaneously, not all customers may receive this report at the same time. Axis Securities will not treat recipients as customers by virtue of their receiving this report. Nothing in this report constitutes investment, legal, accounting and tax advice or a representation that any investment or strategy is suitable or appropriate to your specific circumstances. The securities discussed and opinions expressed in this report may not be suitable for all investors, who must make their own investment decisions, based on their own investment objectives, financial positions and needs of specific recipient. This may not be taken in substitution for the exercise of independent judgment by any recipient. The recipient should independently evaluate the investment risks. The value and return on investment may vary because of changes in interest rates, foreign exchange rates or any other reason. Axis Securities accepts no liabilities whatsoever for any loss or damage of any kind arising out of the use of this report. Past performance is not necessarily a guide to future performance. Investors are advised to see Risk Disclosure Document to understand the risks associated before investing in the securities markets. Actual results may differ materially from those set forth in projections. Forward-looking statements are not predictions and may be subject to change without notice. Axis Securities or its associates might have managed or co-managed public offering of securities for the subject company or might have been mandated by the subject company for any other assignment in the past twelve months. Axis Securities or its associates might have received any compensation from the companies mentioned in the report during the period preceding twelve months from the date of this report for services in respect of managing or co-managing public offerings, corporate finance, investment banking or merchant banking, brokerage services or other advisory service in a merger or specific transaction. Axis Securities or its associates might have received any compensation for products or services other than investment banking or merchant banking or brokerage services from the companies mentioned in the report in the past twelve months. Axis Securities encourages independence in research report preparation and strives to minimize conflict in preparation of research report. Axis Securities or its associates or its analysts did not receive any compensation or other benefits from the companies mentioned in the report or third party in connection with preparation of the research report. Accordingly, neither Axis Securities nor Research Analysts and / or their relatives have any material conflict of interest at the time of publication of this report. Please note that Axis Securities has a proprietary trading desk. This desk maintains an arm's length distance with the Research team and all its activities are segregated from Research activities. The proprietary desk operates independently, potentially leading to investment decisions that may deviate from research views.

Compensation of our Research Analysts is not based on any specific merchant banking, investment banking or brokerage service transactions.

Research Analyst may have served as an officer, director or employee of subject company(ies). Axis Securities or Research Analysts or their relatives do not own 1% or more of the equity securities of the Company mentioned in the report as of the last day of the month preceding the publication of the research report. Since associates of Axis Securities and Axis Securities as an entity are engaged in various financial service businesses, they might have financial interests or actual/beneficial ownership of one percent or more or other material conflict of interest in various companies including the subject company/companies mentioned in this report. Axis Securities may have issued other reports that are inconsistent with and reach different conclusion from the information presented in this report. Certain transactions including those involving futures, options and other derivatives as well as non-investment grade securities - involve substantial risk and are not suitable for all investors. Reports based on technical analysis centres on studying charts of a stock's price movement and trading volume, as opposed to focusing on a company's fundamentals and as such, may not match with a report on a company's fundamentals.

We and our affiliates/associates, officers, directors, and employees, Research Analyst(including relatives) worldwide may: (a) from time to time, have long or short positions in, and buy or sell the securities thereof, of company (ies) mentioned herein or (b) be engaged in any other transaction involving such securities and earn brokerage or other compensation or act as a market maker in the financial instruments of the subject company/company (ies) discussed herein or act as advisor or lender / borrower to such company (ies) or have other potential/material conflict of interest with respect to any recommendation and related information and opinions at the time of publication of Research Report or at the time of public appearance. Axis Securities may have proprietary long/short position in the above mentioned scrip(s) and therefore may be considered as interested. This should not be construed as invitation or solicitation to do business with Axis Securities. Axis Securities is also a Portfolio Manager. Portfolio Management Team (PMS) takes its investment decisions independent of the PCG research and accordingly PMS may have positions contrary to the PCG research recommendation.

List of Research Analyst

Sr. No	Name	Designation	E-mail		
1	Rajesh Palviya	SVP Research (Head Technical & Derivatives)	rajesh.palviya@axissecurities.in		
2	Hemang Gor	Derivative Analyst	hemang.gor@axissecurities.in		
3	Rahil Vora	Derivative Analyst	rahil.vora@axissecurities.in		



